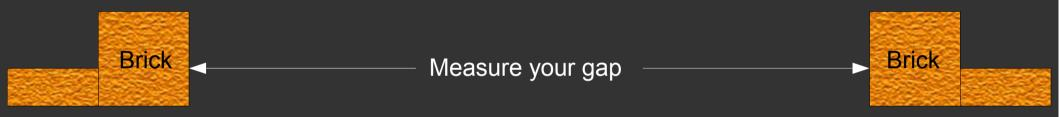

#### How do I work out my sizes?



## Deduct your frame size




70mm


**Our frame is 70mm wide** (so in this case you would deduct 140mm)

70mm

**Brick** 



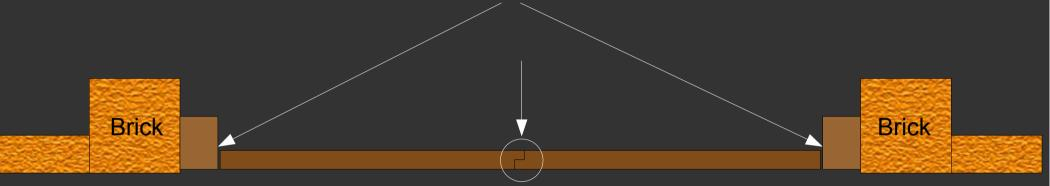
That will give you This measurement Which you need to divide by 2



# Now we know the width of each door



#### Now we cut a 15mm overlap rebate into the doors and this will also give the required 5mm breather gaps



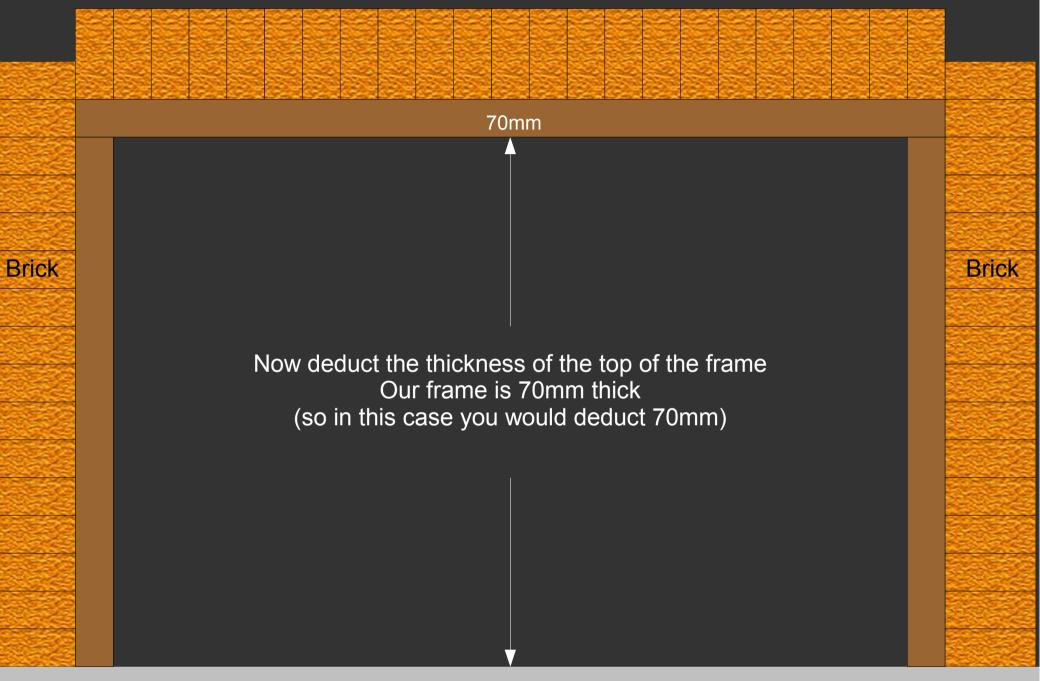
### How do I work out my Height?

Measure your distance from floor to top brick work/lintel.

Brick

**Brick** 

Do this at 3 different points to make sure the height is even. If the heights are uneven use the smallest measurement.



#### 70mm

And finally deduct 5mm top gap and 15mm bottom gap

Now you have the height doors you require **Brick** 

Thank you for using this Wizard

Click for next step

Brick

# Now just close this window to return to our website